# TOMAS KITCHEN LIVING

THE CASE & TABLE COLLECTION









### UP TO 25% OFF THE CASE & TABLE COLLECTION

Across our three showrooms we have various pieces from THE CASE AND TABLE COLLECTION on display.

Many of these pieces are highligted over the following pages.

All of them have been all been selected for our 2023 SUMMERTIME SALE!

Not only are they in tip-top conditionr and available for imediate delivery, they are are reduced by up to 25%!

During the SUMMERTIME SALE period we are also delighted to offer 15% discount off May 2023 Price Liston all confirmed orders from THE CASE & TABLE COLLECTION (see May 2023 Price List)

Lead-time for new orders is 8-12 weeks!

Free Delivery on ALL ORDERS during SUMMER SALE PERIOD!

Prices published in this brochure are inculsive of VAT!









## TOMAS KITCHEN LIVING

THE CASE & TABLE COLLECTION





Welcome to Tomas Kitchen Living, a British kitchen and furniture brand with a strong design identity, superb quality and genuine value.

There are beautiful showrooms in London, St Albans and Cambridge (where we also have our dedicated production centre).

CASE is a fabulous collection of free-standing cabinets. Many of the classic Tomas design hallmarks can be found here: clean-lines, timeless style, tactile design details, great colours and uncompromising quality of materials and workmanship.

CASES naturally complement the distinctive look of our lovely kitchens, yet they also work very well as stand alone pieces in many interior settings. Also featured in this brochure, are some truly wonderful tables. For dining, we have the TURNER TABLES (named after the solid wood 'turned' legs) and for the lounge, check out guitar plectrum shaped STRUM TABLES!

Our fabulous kitchen collection is presented in a different brochure, where you'll discover some other members of the CASE family, such as the popular teaCASE and bottleCASE.

My team and I are looking forward to hearing from you soon, so please do not hesitate to get in contact for further information and to arrange a meeting, either at one of our showrooms or at your home.

With Best Wishes

Tomas Hinton DESIGNER | DIRECTOR



4 TOMAS KITCHEN LIVING TOMAS KITCHEN LIVING 5

### sheerCASE

A wonderful collection of free-standing cabinets for living kitchen areas and beyond...

sheerCASE by Tomas is perfect as a sideboard, additional kitchen storage or a media cabinet. It can also be deployed in virtually any other room - such as a home-study, hallways and the bedroom.

The sleekness and clean-lines are achieved thanks to the handleless SHEER design details. Doors and top drawer fronts have a chamfered edge and are lowered to facilitate handle-less opening. Between the top of the door and the top panel a continuous rail is revealed, which can either match the top or be in a contrasting metallic finish.

There are over eighty standard sizes, two standard heights, 610 and 910mm and two basic shapes:

- 1. Straight with soft square corners
- 2. Fully curved with doors going back to the wall.

The solid tops and bottom panels are made from solid oak, ash or walnut and also feature the distinctive fingertip edge profile, which softens the look and improves access for door opening.

As standard, the 22mm door and drawer fronts are beautifully lacquered in your choice of Tomas colour. Special colours and book-matched wood veneers are also an option.

- Handle-less 'Sheer' doors and drawer fronts
- Solid Oak, Ash or Walnut Tops and Base Panels
- Panels in Tomas Colours, Any Colour or Book Matched Veneers
- Fully Curved Doors or Soft-Square Corners
- Plywood Carcases
- Solid Turned Bullet Legs (or plinths)
- Eighty Two Standard Shapes
- Two Standard Height Options
- Bespoke Shapes and Sizes on Request



WALNUT | KNIGHTON BLUE



SUMMER SALE PRICE 4764.47

66

top and bottom panels are made from solid Oak, Ash or Walnut and also feature the distinctive fingertip edge profile



sheerCASE No64 | ASH | HAVEN WARM GREY

OAK | FORESHORE SLATE | MODIFIED FOR SWING FILES





sheerCASE can be deployed in virtually any other room - such as a home-study



Based on the sheerCASE no9, this beautiful cabinet has a wide drawer for swing folders and a slim internal drawer has been added... perfect for a well appointed office at home or even that other place!



OAK | HAVEN TEAL



All sheerCASES have handle-less doors, drawer fronts and dove-tailed solid oak drawer boxes. Here the angled SHEER edge profile can be seen.

16 TOMAS KITCHEN LIVING TOMAS KITCHEN LIVING 17

OAK | HAVEN COOL GREY



The top and bottom panels are made from solid oak, ash or walnut. They feature the 'soft square corner detail' which follows the contour of the 'fingertip' edge profile found on the end-piece.



18 TOMAS KITCHEN LIVING TOMAS KITCHEN LIVING 19



OAK | HAVEN COOL GREY



The fingertip profiled top and bottom panels form a soft and luxurious shape, as they follow the contour of the fully curved doors.



OAK | BRUSHED GOLD




This beautiful piece of furniture is called a drinksCASE and is part of the CASE collection of free-standing cabinets. Shown here in oiled oak, it can be also be ordered in Walnut or Ash. There are also options for leather or metal clad door fronts.

SUMMERTIME

SUMMER SALE PRICE 7425.00







Exquisite Details



Solid Oak Drawers



Understated and Sophistacted Styling

24 TOMAS KITCHEN LIVING 25



drinksCASE #2 has flush doors and can be built-in



Leather Clad Fronts, Oak and Quartz Countetop



drinksCASE Open...



Case Closed!

26 TOMAS KITCHEN LIVING TOMAS KITCHEN LIVING 27

## **boxCASE**

A characterful box shelving system with many size options and finishes to choose from.

boxCASE is an extensive collection of solid oak, ash or walnut modular box shelves. They can be free-standing or incorporated into a fitted kitchen arrangement, either as a base element or with 760H wall elements.

Solid wood, beautiful Abstract Five Colours and a neat range of inserts are combined to create wonderfully individual pieces to suit you and your space perfectly.

Each piece is derived from a series of standardised cube forms, each measuring 358mmx358mm (internally). From this start point we build to a maximum size of 4x4 cubes.

Each boxCASE is named after its number of cubes. The height goes before the width, so to the immediate right we have a 2x3... simple as that!


#### **KEY FEATURES**

- Solid Oak, Ash or Walnut Dove-Tailed Cabinet Construction
- Handle-less 'Sheer' doors
- Solid Turned Bullet Legs (or plinths)
- Four Standard Heights
- Four Standard Widths
- Bespoke Shapes and Sizes on Request









66

Each boxCASE is named after its number of cubes. The height goes before the width

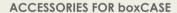
30 TOMAS KITCHEN LIVING 11



66

boxCASE can also be built-in to a fitted Tomas Kitchen arrangement





Once the size is determined, you can to choose from a range of optional inserts and (if required) where to position handleless SHEER doors. If it's a free-standing boxCASE, you'll also need solid turned bullet legs or a fixed plinth.

- 1. TINY TABLE (opposite) horizontally divides the 358 aperture into two sections.
- 2. BOTTLE X stores up to 12 bottles and can be repositioned in any of the cubes.
- 3. PAPERTIDY can stand or lie down perfect for magazines and papers.
- 4. BULLET LEGS turned from solid oak, ash or walnut.
- 5. SHEER handle-less doors to cover one or two recesses are finished in Abstract Five Colours or a colour of your choosing.







## **Abstract Five Colours**

Earthy, original colours, inspired by five abstract paintings

The Abstract Five Colours get their unusual name in a rather interesting way. The story begins with Tomas Hinton's father and grandfather who were both talented artists. Their beautiful abstract oil paintings have always hung on the walls of Tomas's home, providing warmth, colour and inspiration. So when it came to creating colours, five of the paintings were selected to create a unique palette of earthy and original colours.

It's an interesting way to create colour for the furniture and kitchen collections and it's a lovely story to tell, but best of all the colours are truly beautiful.

The colours shown here are only indicative and it is vital to see real paint swatches before choosing. The range is often updated and any colour can be specified or matched.

The solid wood examples represent the choices for tables, sheerCASE tops and boxCASE.



WATERWHEEL



POPPYFIELD




FORESHORE



KNIGHTON

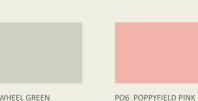


HAVEN



SOLID OAK

WA5 WATERWHEEL TAUPE







SOLID ASH





PO7 POPPYFIELD LIGHT LEAF

PO2 POPPYFIELD LEAF

PO3 POPPYFIELD BLUE

PO5 POPPYFIELD RED





FO5 FORESHORE DARK GREEN

FO6 FORESHORE SLATE


















KN6 KNIGHTON WARM GREY HA6 HAVEN AQUA



SOLID WALNUT

TOMAS KITCHEN LIVING 37

## **Turner Tables**

Solid oak, ash or walnut fixed leaf dining tables in an extensive range of sizes.

TURNER TABLES by Tomas are an extensive collection of solid oak, ash or walnut tables.

Lovingly hand-built at Tomas Cambridge, these beautiful pieces are available in an exceptionally wide range of sizes from 700x700 to 1100x2400.

An optional range of matching benches has also been created with a choice of upholstered cushions.

Choose between 'satin' or 'matte oil' and your TURNER TABLE is all set for many meals and happy occasions for years to come.

#### KEY FEATURES

- Solid Oak, Ash or Walnut Full Stave Tops
- Oiled, Soaped or Lacquered Finishes
- Solid Turned Legs
- Dining or Lounge Height
- 30 Standard Fixed Leaf Sizes
- Bespoke Shapes and Sizes on Request







### SOME DESIGN DETAILS

A subtle shadow gap is formed as the solid oak support rails meet the turned and tapered solid oak legs.

The contour of the round the leg is followed through to the 30mm table top, resulting in the distinctive 150mm radius corners.

The simple square edge profile is softened with a 3mm radius.

The result is simply beautiful - tactile, timeless, and very comfortable to sit at.



#### Take a Seat

Thanks to the simple, clean lines and timeless looks, it is easy to mix and match dining chairs with Turner Tables.

Tomas Kitchen Living are dealers for some top notch Danish furniture and lighting brands, such as Carl Hansen & Son who make beautiful chairs that can be seen in this brochure.

Another great seating option to consider is the Turner Bench, which is designed to fit between the legs on the Turner Table. If required, you may also order a cushion from our range of Kvadrat fabrics. Alternatively, the solid oak top can be left exposed, with maybe scattered cushions here and there for added comfort and height for the little ones.

#### Shapes & Sizes

Standard Dining Table Height is 720mm and shown at the back of this brochure are all the standard sizes for the tops. If the size you require does not appear, we can be spoke a table that is just perfect for your space.

### **Turner Lounge Tables**

By simply fitting bench legs to a Turner Table top, Lounge Tables are easily created... in all of the sizes! This gives great flexibility and the opportunity to re-purpose tables in the future.





### 800 x1200 Oak Turner Table

2023 LIST PRICE 2530.20 25% SAVING - 640.00

#### 700 v1800 Oak Turner Table

2023 LIST PRICE 2974.26 25% SAVING - 594.85 SUMMER SALE PRICE 2379.41



### THE ROUND TABLE

For a compact space or a romantic dinner for two, THE ROUND TABLE could be just perfect.

As you might expect, attention to design details and quality is at the heart of this wonderful table.

Available in oak, ash and walnut in 700, 800 and 900mm diameter.







66

Attention to design details and quality is at the heart of this wonderful table...

### **Strum Tables**

Lovely lounge tables with rock 'n' roll attitude... take your pick!

When considering options for lounge tables an interesting idea came along... a table in the shape of a giant guitar pick! As the idea grew and the first prototypes evolved, it became clear that we had something special. Even without the fun of the 'plectrum connection', the tables worked as a serious piece of furniture in their own right... and so the STRUM TABLES came to be!

The rounded edges of these tables, so pleasing to the eye, are also really comfortable to live with. The triangular shape provides enough surface - without getting in the way and from any angle, whether in groups or standing alone they look fantastic!

Available as standard in solid Oak, Ash, Walnut. Also tops can be in Tomas Colours with contrasting wood legs can be requested. The choice is yours so take your pick!

- Solid Oak, Ash or Walnut Full Stave Tops
- Oiled, Soaped or Tinted Oil Finishes
- Exquisitely Tapered Turned Legs
- Available in Sets or Individually
- Bespoke Shapes and Sizes on Request





66

The rounded edges, so pleasing to the eye, are also really comfortable to live with...









There are three STRUM TABLE sizes, which can be ordered individually or as a set of three.



#### Finishes

As standard Strum Tables come in solid Oak, Ash and Walnut and have with a clear oiled finish.

With the oak, there are also options for a soaped finish or tinted oils: Drifted Oak, Smoked Oak and Blackened Oak.

Everything can be beautifully matched or, for a more vibrant feel, you may decide to mix it up a little.





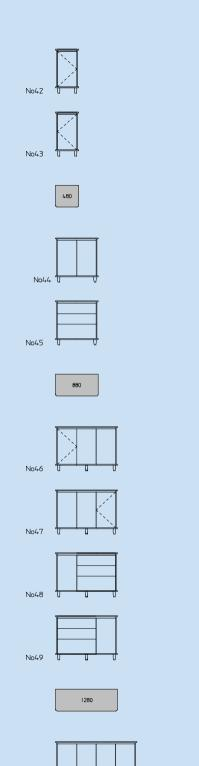
### sheerCASE 610H

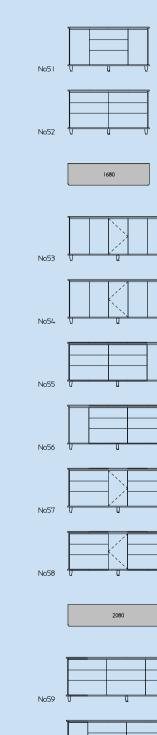
	No I	No 10	2480	No27	No36 U U U
480 610 450 Tomas sheerCASE #1, with fingertip sides, one side hung door LH 480 610 450 Tomas sheerCASE #2, with fingertip sides, one side hung door RH 880 610 450 Tomas sheerCASE #3, with fingertip sides, two side hung doors LR	No2	No I I	No20 U U	No28	2080
880 610 450 Tomas sheerCASE #4, with fingertip sides, two deep drawers  1280 610 450 Tomas sheerCASE #5, with fingertip sides, two doors LR, one door LH  1280 610 450 Tomas sheerCASE #6, with fingertip sides, two doors LR, one door RH  1280 610 450 Tomas sheerCASE #7, with fingertip sides, two deep drawers, one door LH	480	1680	850	No29 U U	No37 u u u
1280 610 450 Tomas sheerCASE #8, with fingertip sides, two deep drawers, one door RH  1680 610 450 Tomas sheerCASE #9, with fingertip sides, four side hung doors LR  1680 610 450 Tomas sheerCASE #10, with fingertip sides, two deep drawers, two doors LR  1680 610 450 Tomas sheerCASE #11, with fingertip sides, four deep drawers	No3	No12	No21	2450	No38
2080 610 450 Tomas sheerCASE #12, with fingertip sides, three four side hung doors LR, one door LH 2080 610 450 Tomas sheerCASE #13, with fingertip sides, three four side hung doors LR, one door RH 2080 610 450 Tomas sheerCASE #14, with fingertip sides, four deep drawers, side hung one door LH 2080 610 450 Tomas sheerCASE #15, with fingertip sides, four deep drawers, side hung one door RH	No/+ U U	No13 U. U. U	1250	No30	No39 U U U
2080 610 450 Tomas sheerCASE #16, with fingertip sides, four deep drawers, side hung one door LH 2080 610 450 Tomas sheerCASE #17, with fingertip sides, four deep drawers, side hung one door RH 2480 610 450 Tomas sheerCASE #18, with fingertip sides, six deep drawers 2480 610 450 Tomas sheerCASE #19, with fingertip sides, four deep drawers, two two doors LR	880	No 14 U. U	No22	1280	2480
850 610 450 Tomas sheerCASE #20, with,two curved doors LR  1250 610 450 Tomas sheerCASE #21, with,two curved doors LR, one straight door LH  1250 610 450 Tomas sheerCASE #22, with,two curved doors LR, one straight door RH  1650 610 450 Tomas sheerCASE #23, with,two curved doors LR, two straight doors LR	No5 U U U	No15	1250	No31 U U	No40
1650 610 450 Tomas sheerCASE #24, two curved doors LR, two deep drawers 2050 610 450 Tomas sheerCASE #25, two curved doors LR, two one straight door LH 2050 610 450 Tomas sheerCASE #26, two curved doors LR, two one straight door RH 2450 610 450 Tomas sheerCASE #27, two curved doors LR, two four straight doors LR	No6	No16	No23	No32	2050
2450 610 450 Tomas sheerCASE #28, two curved doors LR, four deep drawers 2450 610 450 Tomas sheerCASE #29, two curved doors LR, two straight doors LR, two deep drawers 1280 610 450 Tomas sheerCASE #30, two flush sliding doors 1680 610 450 Tomas sheerCASE #31, two flush sliding doors	No7 U U U	No 17	No24 U U	No33	No41 U U
1680 610 450 Tomas sheerCASE #32, two flush sliding doors, one side hung door LH 1680 610 450 Tomas sheerCASE #33, two flush sliding doors, one side hung door RH 2080 610 450 Tomas sheerCASE #34, two flush sliding doors 2080 610 450 Tomas sheerCASE #35, two flush sliding doors, one side hung door LH	No8 U U U	2080	1650	1680	2450
2080 610 450 Tomas sheerCASE #36, two flush sliding doors, one side hung door RH 2480 610 450 Tomas sheerCASE #37, two flush sliding doors 2480 610 450 Tomas sheerCASE #38, two flush sliding doors, one side hung door LH 2480 610 450 Tomas sheerCASE #39, two flush sliding doors, one side hung door RH	1280	No 18 U U U	No25 U U U	No34 U U U	
2050 610 450 Tomas sheerCASE #40, two flush sliding doors, two curved doors LR  2450 610 450 Tomas sheerCASE #41, two flush sliding doors, two curved doors LR	No9 U U U	No19	No26 U U U	No35 U U U	

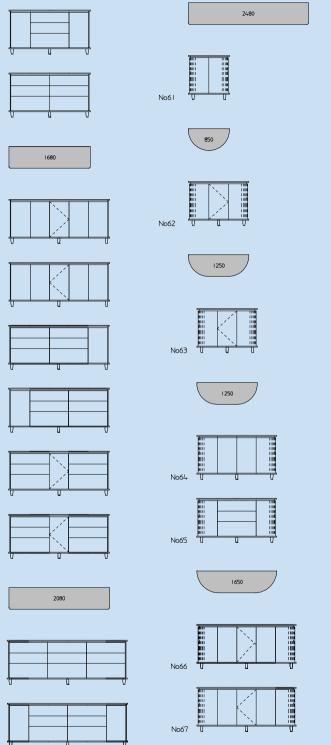
60 TOMAS KITCHEN LIVING 61

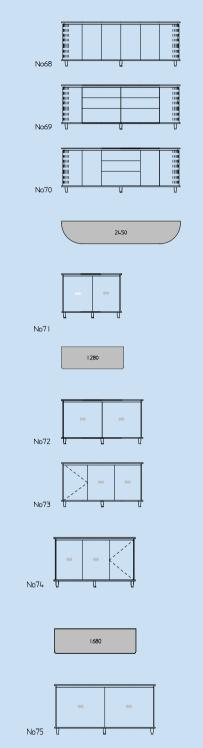
### sheerCASE 910H

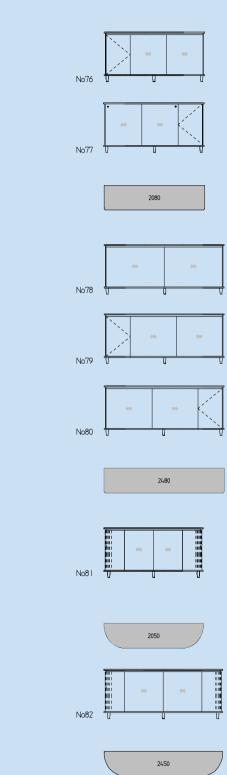
480	910	450	Tomas sheerCASE #42, with fingertip sides, one side hung door LH
480	910	450	Tomas sheerCASE #43, with fingertip sides, one side hung door RH
880	910	450	Tomas sheerCASE #44, with fingertip sides, two side hung doors LR
880	910	450	Tomas sheerCASE #45, with fingertip sides, three deep drawers
1280	910	450	Tomas sheerCASE #46, with fingertip sides, two doors LR, one door LH
1280	910	450	Tomas sheerCASE #47, with fingertip sides, two doors LR, one door RH
1280	910	450	Tomas sheerCASE #48, with fingertip sides, three deep drawers, one door LH
1280	910	450	Tomas sheerCASE #49, with fingertip sides, three deep drawers, one door RH
1680	910	450	Tomas sheerCASE #50, with fingertip sides, four side hung doors LR
1680	910	450	Tomas sheerCASE #51, with fingertip sides, three deep drawers, two doors LR
1680	910	450	Tomas sheerCASE #52, with fingertip sides, six deep drawers
2080	910	450	Tomas sheerCASE #53, with fingertip sides, four side hung doors LR, one door LH
2080	910	450	Tomas sheerCASE #54, with fingertip sides, four side hung doors LR, one door LH
2080	910	450	Tomas sheerCASE #55, with fingertip sides, six deep drawers, side hung one door LH
2080	910	450	Tomas sheerCASE #56, with fingertip sides, six deep drawers, side hung one door RH
2080	910	450	Tomas sheerCASE #57, with fingertip sides, six deep drawers, side hung one door LH
2080	910	450	Tomas sheerCASE #58, with fingertip sides, six deep drawers, side hung one door RH
2480	910	450	Tomas sheerCASE #59, with fingertip sides, nine deep drawers
2480	910	450	Tomas sheerCASE #60, with fingertip sides, six deep drawers, two two doors LR
850	910	450	Tomas sheerCASE #61, with two curved doors LR
1250	910	450	Tomas sheerCASE #62, with two curved doors LR, one straight door LH
1250	910	450	Tomas sheerCASE #63, with two curved doors LR, one straight door RH
1650	910	450	Tomas sheerCASE #64, with two curved doors LR, twostraight door LR
1650	910	450	Tomas sheerCASE #65, two curved doors LR, three deep drawers
2050	910	450	Tomas sheerCASE #66, two curved doors LR, two one straight door LH
2050	910	450	Tomas sheerCASE #67, two curved doors LR, two one straight door RH
2450	910	450	Tomas sheerCASE #68, two curved doors LR, two four straight doors LR
2450	910	450	Tomas sheerCASE #69, two curved doors LR, six deep drawers
2450	910	450	Tomas sheerCASE #70, two curved doors LR, two straight doors LR, three deep drawers
1280	910	450	Tomas sheerCASE #71, two flush sliding doors
1680	910	450	Tomas sheerCASE #72, two flush sliding doors
1680	910	450	Tomas sheerCASE #73, two flush sliding doors, one side hung door LH
1680	910	450	Tomas sheerCASE #74, two flush sliding doors, one side hung door RH
2080	910	450	Tomas sheerCASE #75, two flush sliding doors
2080	910	450	Tomas sheerCASE #76, two flush sliding doors, one side hung door LH
2080	910	450	Tomas sheerCASE #77, two flush sliding doors, one side hung door RH
2480	910	450	Tomas sheerCASE #78, two flush sliding doors
2480	910	450	Tomas sheerCASE #79, two flush sliding doors, one side hung door LH
2480	910	450	Tomas sheerCASE #80, two flush sliding doors, one side hung door RH
2050	910	450	Tomas sheerCASE #81, two flush sliding doors, two curved doors LR
2450	910	450	Tomas sheerCASE #82, two flush sliding doors, two curved doors LR



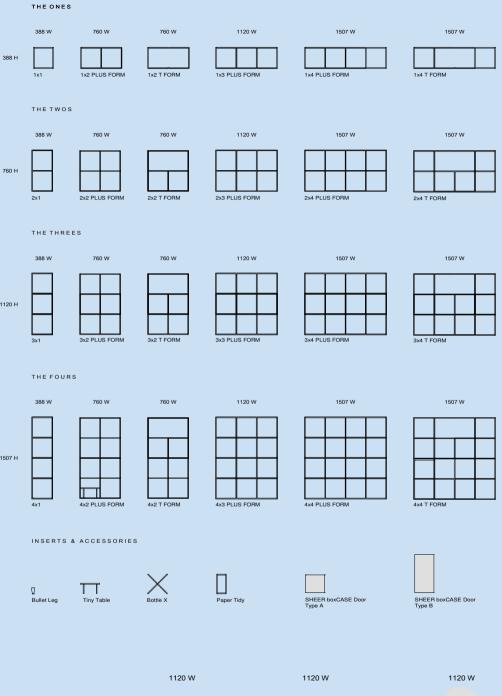










### **boxCASE**



### **Strum Tables**

### **Turner Tables**







### TOMAS KITCHEN LIVING

Showrooms By Appointment 0800 023 6471 info@tomas-kitchen-living.co.uk www.tomas-kitchen-living.co.uk

Tomas London 2 The Market Place Hampstead Garden Suburb London NW11 6JG Tomas St Albans 65 Catherine Street St Albans Herts AL3 5BP Tomas Cambridge Munro Court 20a Mercers Row Cambridge CB5 8HY